



# This is the right time to invest in Uzbekistan



#### Uzbekistan main facts





Total area

448,000 km<sup>2</sup>



Total population

32 million



Density

76 people per km<sup>2</sup>



Languages spoken

Uzbek, Russian, English



# Why Uzbekistan is an attractive investment destination? – Growing economy with supportive business climate



#### **Supportive business climate**

Our President named **FDI attraction** as a **key priority** for the country

We are focused on economy liberalization and created a set of attractive incentives

3 Our efforts bring results – Uzbekistan improved by 90+ points on World Bank Doing Business ranking

#### **Growing diversified economy**

We are one of the **fastest growing countries** in the world with diversified economy structure

We have **abundant natural** and **labor resources** – 3rd largest in the CIS

(5)

Our political, economic, and investment environment is stable and predictable

6

# 1 Action strategy for 2017-2021 sets up investment climate and FDI attraction as key priorities



#### **President Strategic Priorities**





Supremacy of the rule of law



(P) Development of the social sphere

Security, interethnic harmony, and religious tolerance, and constructive foreign policy

#### **Key areas of the economic policy**

- Stable foreign exchange rate
- Modernization of the economy
- Technology development
- FDI promotion and investment climate
- Private property protection mechanisms
- Tax system
- Banking system and financial markets

### 2 Liberalization of currency regulations



No more constraint for private business development and FDI flows starting September 2017

What it is now			
You earn revenue – it is yours. This is a fair play	The volume of currency purchase and sale increased 1.5 times since the opening of the conversion and amounted to \$ 1.3 billion.		
Exchange rate is determined by the free market	Foreign exchange currency reserves increased by 1.1 billion USD during the year.		
Buy as much as you need. No constraints	We believe in the market economy! \$		

1 At a fixed non-market exchange rate

# 3 World Bank Doing Business ranking: 90+ points improvement in the past 5 years



World Bank: Doing Business rankings 2012		>	World Bank: Doing Business rankings 2017	
160	Afghanistan		63	Luxemburg
161	Cameroon		64 <b>66</b>	Puerto Rico  Bahrain
162	Togo		67	Greece
163	Såo Tomé and Principe		68	Vietnam
164	Iraq		69 70	Morocco
165	Lao PDR		<b>71</b>	Oman Indonesia
166	Uzbekistan		74	Uzbekistan
167	Cöte d'Ivoire		78	China
168	Timor-Leste		79	Panama
169	Burundi		83	Qatar
170	Djibouti		84	Malta
171	Zimbabwe		85	Zambia

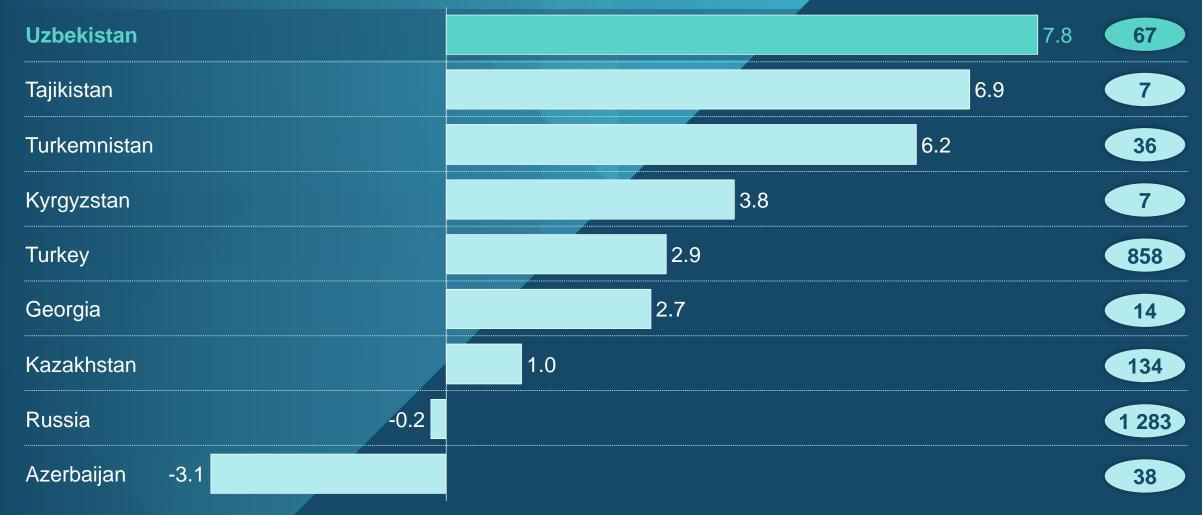
We eliminated 160 licensing procedures and 19 administrative activities in recent years

# 4 World's 5th fastest growing economy in 2015-16 – and expected to be in the TOP-3 by 2019



Total GDP
Bn USD





SOURCE: World Bank for 2016

#### Uzbekistan main facts about resources





Cotton



Vegetables



Melons and gourds



Found in all regions of Uzbekistan





**Natural** resources

Over 1800 mineral reserves

### Uzbekistan is a country rich in deposits



More than 2,700 deposits

About 100 kinds of mineral raw materials.

Explored more than 900 deposits

The total mineral and raw material potential - more than 3.3 trillion USD. Large reserves of coal - ranked 2nd in Central Asia.

Reserves of such minerals as uranium, copper, gold, natural gas, tungsten, phosphorites, potassium salts, kaolin, leading positions all over the world.

Reserves of uranium and copper - the top ten countries in the world.

40 deposits of precious metals have been explored.



### Fruits and vegetables in Uzbekistan









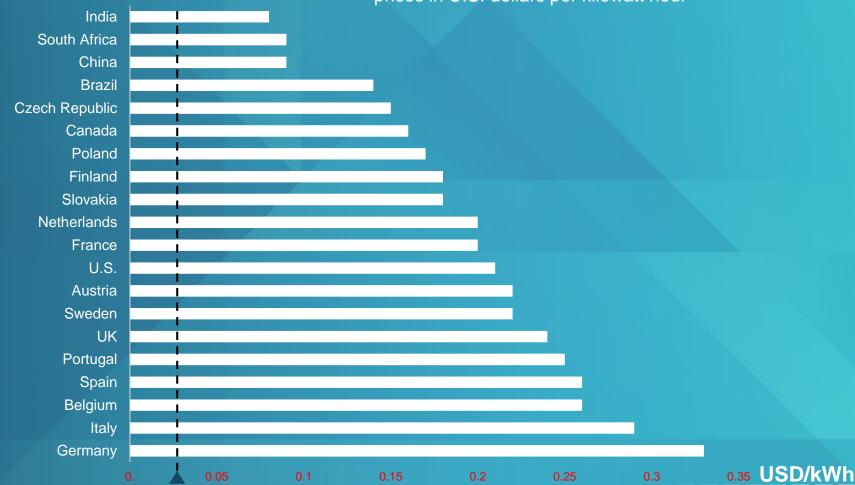


### Price comparison of electricity



Electricity prices in selected countries 2017 Global electricity prices by select countries in 2017 (in U.S. dollars per kilowatt hour) Electricity prices in U.S. dollars per kilowatt hour





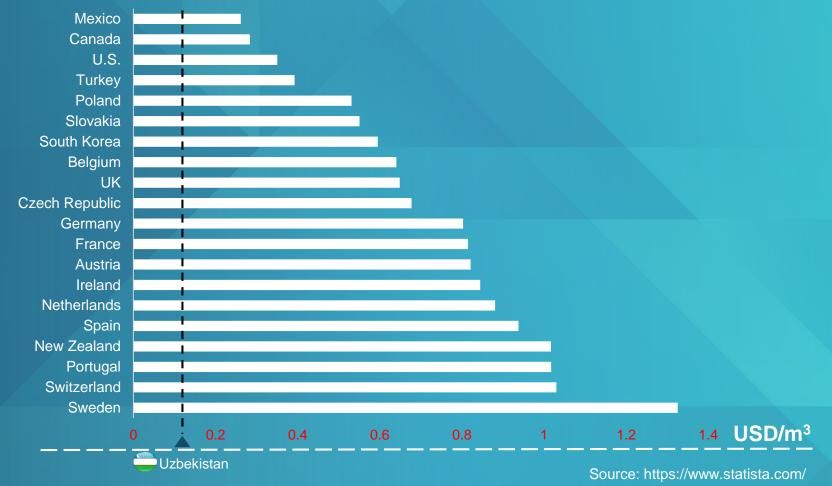
Uzbekistan

### Price comparison of natural gas



Global residential prices for natural gas by select country 2016 Natural gas prices for the residential sector worldwide as of 2016, by select country (in U.S. dollars per m<sup>3</sup>)\* Prices in U.S. dollars per m<sup>3</sup>\*

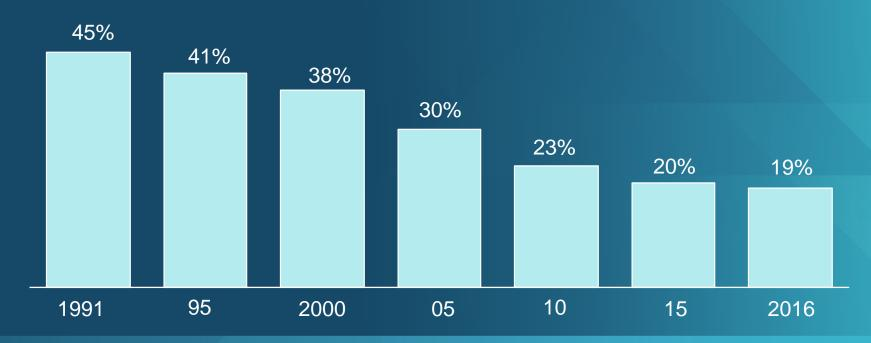




### 3 Attractive tax incentives





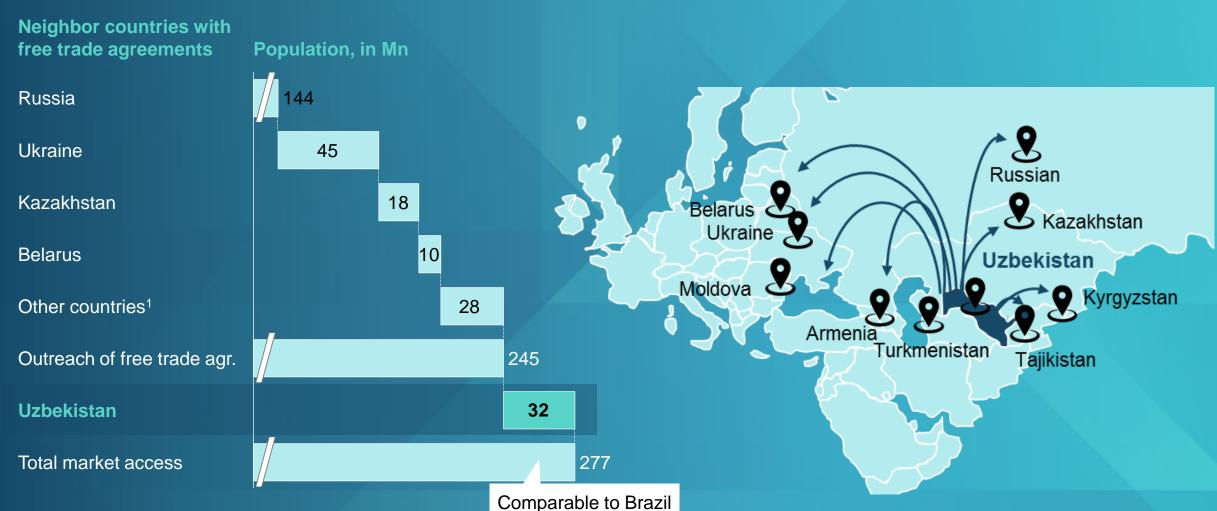


1 excluding custom clearance fees 2 for 15%-30% export sales

We are invested in creating attractive conditions for your business in Uzbekistan

# One of the most populated countries in the region with free trade access to vast neighboring potential





<sup>1</sup> Other countries include Tajikistan (pending final signing of free trade agreement), Kyrgyzstan, Turkmenistan, Moldova, and Armenia

SOURCE: World Bank for 2016

### 5 Educated workforce of 18.5 mln people



Largest workforce in the region



65 higher education institutions and several international universities represented in Uzbekistan



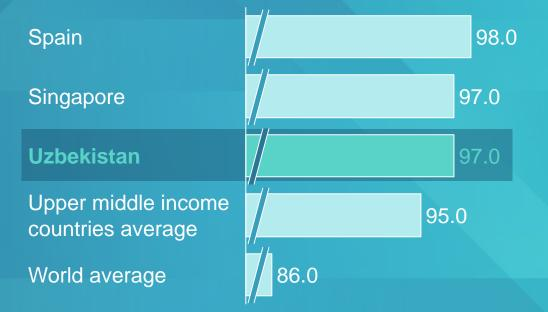
General literacy of the population is 97%







#### **Literacy rates**



SOURCE: World Bank for 2016

### 3 Free economic zones





#### Tax Preferences



Residents of Free Economic Zones are exempted from all types of taxes if FDI amount is :



#### IMPLEMENTED PROJECTS





65



US\$ 464,4 million

Foreign investments



US\$ 252,5 million



#### PROJECTS UNDER IMPLEMENTATION





155



US\$ 1173,1 million

Foreign investments



US\$ 289,8 million



#### PROJECTS AT THE STAGE OF AGREEMENT





39



US\$ 173,8 million

Foreign investments



US\$ 22,7 million



#### PRODUCTS MANUFACTURED IN FEZ "NAVOI"



#### **IMPLEMENTED PROJECTS**







Number 23

Cost 129,3 mln \$

Foreign investments 41,1 mln \$





















#### PRODUCTS MANUFACTURED IN FEZ "ANGREN"



#### **IMPLEMENTED PROJECTS**



Number 22

Cost 237,6 mln \$

Foreign investments 163,1 mln \$



















### PRODUCTS MANUFACTURED IN FEZ "JIZZAKH"



#### **IMPLEMENTED PROJECTS**



Number 19

Cost 93,9 mln \$

Foreign investments 46,6 mln \$





















### China – Uzbekistan cooperation



USD 4.2bn

total volume of trade between China and Uzbekistan USD 7.8bn

CNTIC CNTIC

in investments and credits from China already reached Uzbekistan

700 Uzbekistani enterprises with Chinese participation, of which 90 are fully owned by China investors

Substantial room for growth

















"CNODC
State Development Bank of China"

Upstream exploration and development of the Mingbulak field in Namangan region

Oil production up to 200.0 thousand tons

Total amount of foreign investments – 211,7 mln. USD





#### Company «CNPC»

Construction of the Khodzhisayat gas condensate field (DG) "Dengizkul", "Hodzhidavlat" and Sharky Alat".

Extraction - 869.6 million m<sup>3</sup> of natural gas and 6.4 thousand tons of condensate.

Total amount of foreign investments – 177,7 mln. USD





Company "Hong Kong ZRSC Technology"

Organization of the production of ceramic tiles and sanitary ceramics (Stage I)

Production up to 3,5 million m<sup>2</sup>

Total amount of foreign investments – 7,4 mln. USD





Company "Tianjin Ring-Top Petroleum Manufacture Co., Ltd"

The organization of production of steel seamless pipes and metal building fittings

Production of pipes up to 100 thousand tons and fittings – 180 thousand tons.

Total amount of foreign investments – 30 mln. USD





Companies «Zhejiang Shangfeng Building Materials Co.Ltd» and «TUNLI»

Construction of a cement plant in Bulakbashi district of Andijan region.

Production of cement up to 1,2 million tones.

Total amount of foreign investments – 136,29 mln. USD





Company «Mingyuan Silu Industry Co., Ltd»

Organization of production of a wide range of glass products in Jizzakh.

#### Production:

Patterned glass -1 161.1 thousand sheets;


Float sheet glass -2 350.6 thousand sheets;

Ultra-thin glass -1 161.1 thousand sheet.

Total amount of foreign investments – 28,9 mln. USD








## The beginning of a new stage of relations between China and Uzbekistan



VISIT – May 11-15, 2017

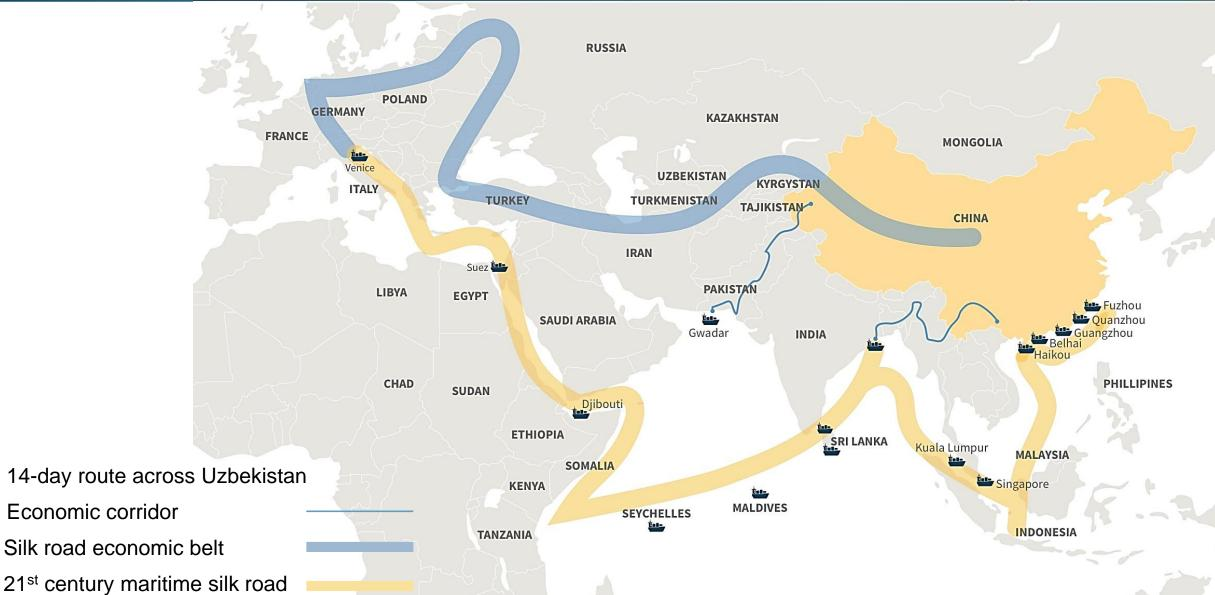
More than **100 documents** signed – with a total value of over **23 billion USD**.

Only in the oil and gas sector agreements for a total of more than 5 billion USD



### One Belt – One Road (China's initiative)





# 6 Stable political, economic, and investor environment



Political stability

26 Year of independence

**Economic** stability

10 Year of triple budget surplus



Substantial crises



O State internal debt

Years of political unrests

Investor protection

Legislative acts and decrees on:

- "...foreign investors"
- "...guarantees and measures to protect rights of foreign investors"
- "measures to improve the system of protection of legitimate interests of businesses"



### Companies with FDI in Uzbekistan






































































































# INVESTMENT OPPORTUNITIES BY INDUSTRY SECTORS















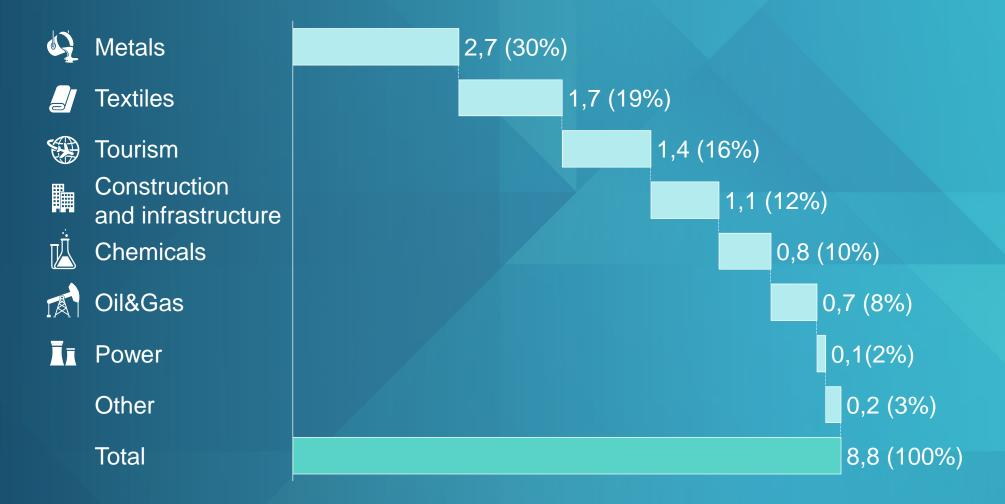
**CONSTRUCTION MATERIALS** 

PHARMACEUTICAL INDUSTRY

**CHEMICAL INDUSTRY** 

# Current projects in multiple industries need investments of almost \$US 9 bn – and there are way more ideas and opportunities





SOURCE: KM, Team analysis

#### Projects to invest (Chemical Industry)





**Synthetic washing detergents** 

**Cosmetics** 

Plastic accessories for light industry

**Household water filters** 

Toys for children













# Chemical industry



PROJECT NAME	ESTIMATED COST IN US\$ MILLIONS	REALIZATION PERIOD
Organization of sulfuric acid and phosphoric acid (EPA) in Navoi	250,0	2018-2021
Construction of a new sulfuric acid production in Tashkent region (Almalyk)	105,0	2018-2020
The construction of complex fertilizer production JSC "Samarkandkimyo"	330,0	2018-2021
Construction of the second stage of production of sulfuric acid and phosphoric acid (EPA) in Navoi	250,0	2026-2029
Organization of production of various types of dyes, pigments and inks JV «Electrokhimzavod»	30,0	2025-2030
Organization of production of film-forming bases nitrocellulose lacquers, paints, enamels in the region of Navoi	30,0	2018-2020

#### Construction & Building Materials



**Glass-crystallite** 

**Sanitary ceramics** 

**Natural stone (marble)** 

**Wood-polymer composite products** 


Thermal insulating materials

Locks (door, wall)

Glass products (glasses, wine glasses)













nstruction materials		
		A A C A
PROJECT NAME	ESTIMATED COST IN US\$ MILLIONS	REALIZATION PERIOD
Manufacture of plumbing in Tashkent region	20	2018-2020
Manufacture of architectural and construction glass in Bukhara region	ATERIA 100	2018-2020
Production of porcelain ceramic products in Fergana region	20	2018-2020
Production of heat-insulating materials and reinforcement from basalt in Navoi region	20	2018-2020
Production of linoleum in Tashkent region	5	2018-2020
Production of roofing materials in Tashkent region	5	2018-2020
Production of aerated concrete and gas block, polystyrene concrete in Tashkent region	10	2018-2020

#### Pharmaceuticals & Medical Equipment



**Medicaments for cardiovascular diseases** 

**Disposable tests** 

**Anabolic medicines** 

**Finished medicaments** 

Various diseases vaccines

**Medical gloves** 

**Medical equipment** 













### Pharmaceutical industry



PROJECT NAME	ESTIMATED COST IN US\$ MILLIONS	REALIZATION PERIOD
Expansion of production of medicines for children (syrups)	1,0	2018-2019
Organization of production of disposable medical instruments	1,5	2018-2019
Organization of production of disposable infusion systems for intravenous infusion of infusion solutions.	In estimation	2018-2019
Organization of production of single-use syringes	In estimation	2018-2019

#### Food Industry



#### **Confectionary**

Fast foods by using freeze-dried pieces of fruit and vegetables

**Ketchup** 

Fast freeze food

**Deep processing of fruit and vegetables** 

**Dry concentrated broths** 

**Packaging containers** 











### Food and food processing



PROJECT NAME	ESTIMATED COST IN US\$ MILLIONS	REALIZATION PERIOD
Organization of production of chocolate confectionery products in the territory of FEZ «Angren»	20	2018-2019
Organization of baby food production	10	2018-2019
Organization of fruit processing at «Inter Silk Pro» LLC in Denau district	2.5	2018-2020
Organization of drying and packaging of agricultural products at LLC «Golden Fruit Green Fresh» in Gulistan district	2.5	2018-2020
The organization of processing of grapes on Open Company «Bogishamol Baraka Servis» in Djizak	4.0	2018-2019
Organization of ketchup production	3	2017-2019

### **Textile industry**

PROJECT NAME	ESTIMATED COST IN US\$ MILLIONS	REALIZATION PERIOD
Creation of a textile complex on the basis of an unfinished construction site in the Jondorsk district of the Bukhara region	65,5	2018-2019
The creation in Tashkent, Namangan and Samarkand regions of textile production of a full cycle with the release of finished products and semi-finished products, and in demand on world markets	under estimation	2018-2019
Organization of a textile complex on the basis of the Denovsky cotton plant (cotton yarn, sewing and knitwear)	22,1	2018-2019
Creation of a textile complex on the basis of an unfinished construction site in the Romitan district of the Bukhara region	6,5	2018-2019
Organization of textile complex in Jizzakh region	22,1	2018-2019
Creation of a textile complex on the basis of an unfinished construction site in the Jondorsk district of the Bukhara region	65,5	2018-2019

### Tourism

	PROJECT NAME	ESTIMATED COST IN US\$ MILLIONS	REALIZATION PERIOD
	Reconstruction of hotel complex Samarkand in Samarkand city	20	2018-2019
	Reconstruction of hotel complex Afrosiyob Palace with 278 rooms	In estimation	2018-2019
	Construction of a water-amusement complex with hotel and guest villas in Samarkand region with 150 rooms	In estimation	2018-2019
THE PLANT	Reconstruction of hotel complex Bukhara in Samarkand city with 222 rooms	20	2018-2019
	Reconstruction of hotel complex Zarafshon in Bukhara city with 237 rooms	In estimation	2018-2019
	Reconstruction of hotel complex Varakhsha in Bukhara city with 230 rooms	16	2018-2019
	Construction of a new year-round sports and entertainment complex in the mountains of Chimgan in Tashkent region	In estimation	2018-2019

#### Oil & Gas Industry





Polyethylene foam

**Conduction of exploration works** 

**Development of petroliferous shale deposits** 













#### Automobile Industry



**Shock absorbers** 

**Braking pads** 

**Safety belts** 

**Spark plugs** 

**Oil filters** 

**Components of automotive power-train** 









#### Mechanical Engineering



**Industrial deep-well pumps** 

LPG equipment for liquefied natural gas

**Textile (knitting) machinery** 

**Over-lock machines** 

**Electric tools (drills, grinders, screwdrivers)** 

**Heating systems** 











#### Electrical Engineering



Refrigerators

Washing & dishwashing machines

**Microwaves** 

**LED lighting devices** 

**Small household appliances** 







#### **EXPORT PROPOSALS OF UZBEKISTAN**



The Republic of Uzbekistan has the opportunity to increase the export of goods up to 2 billion dollars.



#### **EXPORT PROPOSALS**



### TEXTILE & LEATHER (up to US\$ 700 million)

Cotton fabrics, Garments
Wool blend fabric
Apparel
Baby clothes
Sportswear
Uniforms
Terry products
Hosiery
Carpets and rugs
Shoes and leather products



# FOODSTUFF (up to US\$ 400 million)

Fresh and processed fruit and vegetable products
Dried fruits and nuts
Conservation (preserves and jams, compotes, nectars, puree, paste, pickles)
Sauces (ketchup, mayonnaise)
Confectionery and chocolate products
Dairy products (butter, margarine, cheese, dairy products)
Soft drinks (juices, soft drinks)
Salt





# CHEMICALS & PETROCHEMICALS (up to US\$ 300 million)

Uzbekistan produces more than 200 types of chemical products

- All types of fertilizers (nitrogen, potash, phosphate, complex)
- Plant protection products
- Soda ash
- Household chemicals
- Cosmetics

#### Petrochemicals

- Industrial oil
- Motor oil
- Paraffin
- Paraffin candles





# PLASTIC PRODUCTS (up to US\$ 200 million)

- Containers, cans, buckets, boxes
- Pipes and fittings
- Tables, chairs
- Toys
- Boxes
- Playgrounds





# OTHER PRODUCTS (up to US\$ 400 million)

Authority for Foreign Investment of the Republic of Uzbekistan

Pharmaceuticals

Furniture

Transport

**Electrical Engineering** 









**Aqua Therm Tashkent 2018** 



**Date: from 28-FEB-18 to 02-MAR-18** 



7th International Exhibition "Aqua-Therm Tashkent 2018"





AgroWorld Uzbekistan 2018



**Date:** from 14-MAR-18 to 16-MAR-18



The 13th Uzbek International Exhibition "Agriculture" - AgroWorld Uzbekistan 2018"





BuildTech 2018



Date: from 28-FEB-18 to 02-MAR-18



BuildTech 2018 - International Exhibition on Construction and Road Building Machinery





WorldFood Uzbekistan 2018



**Date: from 04-APR-18 to 06-APR-18** 



The 18th Uzbek International Exhibition "Food Industry – WorldFood Uzbekistan 2018"







Date: from 18-APR-18 to 20-APR-18



23rd Tashkent International Healthcare Exhibition - TIHE 2018





STOMATOLOGY UZBEKISTAN 2018



**Date: from 18-APR-18 to 20-APR-18** 



14th International Dental Exhibition - Stomatology Uzbekistan 2018





AptekaExpo Uzbekistan 2018



Date: from 18-APR-18 to 20-APR-18



The 13th Central Asian International Specialised Exhibition "Pharmaceutical Industry" – "AptekaExpo Uzbekistan 2018"





MebelExpo Uzbekistan 2018



**Date: from 24-APR-18 to 26-APR-18** 



15th Uzbek International Exhibition "Furniture and Production Technologies" – "MebelExpo Uzbekistan 2018"







Power Uzbekistan 2018



Date: from 16-MAY-18 to 18-MAY-18



13th Uzbekistan International Specialised Exhibition "Energy, Energy saving, Electrotechnical & Power equipment, Information and measuring equipment, Cables, Lighting, and Modern technologies in electric energy" - "Power Uzbekistan 2018"





**OGU 2018** 



**Date: from 16-MAY-18 to 18-MAY-18** 



The 22nd Uzbek International Exhibition "Oil & Gas Uzbekistan" - "OGU 2018"





Silk and Spices Festival 2018



Date: from 26-MAY-18 to 27-MAY-18



17th traditional Silk&Spices festival 2018





BeautyExpo Uzbekistan 2018



**Date: from 21-JUN-18 to 23-JUN-18** 



14th International Specialized Exhibition of Beauty Products in the Republic of Uzbekistan







KinderExpo Uzbekistan 2018



Date: from 21-JUN-18 to 23-JUN-18



International Specialized Exhibition of Products and Services for Children in the Republic of Uzbekistan







**Date: from 11-SEP-18 to 13-SEP-18** 



Central Asian International Exhibition
"Textile Machinery" – "CAITME 2018"





Textile Expo Uzbekistan 2018



Date: from 11-SEP-18 to 13-SEP-18



15th Central Asian International Specialized Exhibition - "Textile Expo Uzbekistan 2018"





plastex Uzbekistan 2018



**Date: from 03-OCT-18 to 05-OCT-18** 



9th International Specialised International Exhibition "Plastic Industry"







Chemie Uzbekistan 2018



**Date: from 03-OCT-18 to 05-OCT-18** 



11th International Specialised International Exhibition "Chemical Industry"





MiningWorld Uzbekistan 2018



**Date: from 14-NOV-18 to 16-NOV-18** 



13th International Exhibition on "Supplying, servicing and operating in the mining and processing of metals and minerals. Metallurgy" – MiningWorld Uzbekistan 2018





**Machinery Central Asia 2018** 



**Date: from 14-NOV-18 to 16-NOV-18** 



11th Central Asian International Exhibition
"Machinery, Engineering and Automation" –
"Machinery Central Asia 2018"



# State Investment Committee will help you along the way





- Offering deep knowledge of the country economy and a repository of business opportunities across sectors
- Providing
   access to
   most suitable
   sites and FEZ
- Helping
   navigate
   local
   construction
   and industry
   regulations
- Support and debottlenecking during construction and execution process
- Helping with ongoing issues and reporting



### Thank you for attention!

**Expand** your horizons!

Chairman of State Committee of the Republic of Uzbekistan for Investments

Chief department of developing FEZ

Azim Akhmedkhadjaev

**Oybek Khamraev** 



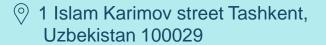
**\( +998 (71) 238-97-77** 



+998 (71) 238-99-91



info@invest.gov.uz



Invest.gov.uz